

INSTALLATION GUIDE

HVS-2000EX

HVS-2000 Function Expansion Card

1st Edition

1. Prior to Starting

1-1. Unpacking

HVS-2000EX cards and their accessories are fully inspected and adjusted prior to shipment. Check your received items against the packing list below.

ITEM	QTY	REMARKS	
HVS-2000EX	1	Function Expansion Card	
Installation guide	1	(This guide)	

1-2. About HVS-2000EX

The HVS-2000EX is a function expansion card specifically designed for the HVS-2000. The expansion card enables the following functions on the HVS-2000 and available functions will be added more in the future.

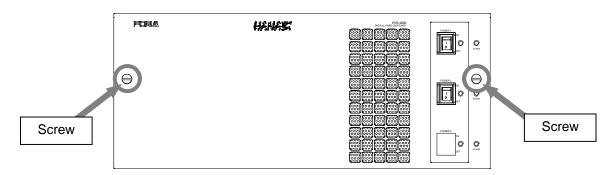
- Adds 4 advanced chromakey channels. A total of 12 chromakey channels including standard chromakey channels
- > Adds 4 color corrector channels.




Installing this option, which requires accessing the unit interior by opening the panel, should only be done by qualified technical person. Power should be turned OFF and all power cords disconnected from the unit before this installation is performed.

2. Installing the HVS-2000EX

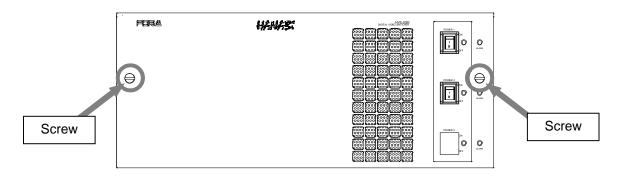
(1) Release the two screws at both sides securing the front panel to remove the panel.



(2) Insert the HVS-2000EX card into the top free slot.



(3) Tighten the two screws at both sides to secure the front panel to the chassis.



3. Checking the Menu

- (1) Connect power cords and power ON the switcher system. Open the STATUS menu to verify that the HVS-2000EX is properly displayed in the menu.
 - ① Open [STATUS > OPTION] menu.
 - ② Check that "INSTALLED" is displayed for HVS-2000EX. (See the figure below.)



(2) Verify that the HVS-2000EX card functions properly. Check that advanced chromakey channels are available. Check that additional Color Corrector channels are available. Refer to the HVS-2000/OU Operation Manual for more details.



FOR-A COMPANY LIMITED

Head Office 3-8-1 Ebisu, Shibuya-ku, Tokyo 150-0013, Japan

Fax: +81(0)3 3446 1470 Tel: +81(0)3 3446 3936 Overseas Division Japan Branch Offices R&D/Production Osaka/Okinawa/Fukuoka/Hiroshima/Nagoya/Sendai/Sapporo

Sakura Center/Sapporo Center

FOR-A Corporation of America

11155 Knott Ave., Suite G&H, Cypress, CA 90630, USA. Tel: +1 714 894 3311 Fax: +1 714 894 5399

FOR-A Corporation of America East Coast Office

2 Executive Drive, Suite 670, Fort Lee Executive Park, Fort Lee, NJ 07024, USA

Tel: +1 201 944 1120 Fax: +1 201 944 1132

FOR-A Corporation of America Distribution & Service Center

2400 N.E. Waldo Road, Gainesville, FL 32609, USA Tel: +1 352 371 1505 Fax: +1 352 378 5320

FOR-A Corporation of America Miami Office

5200 Blue Lagoon Drive, Suite 760, Miami, FL 33126, USA

Tel: +1 305 931 1700 Fax: +1 305 264 7890

FOR-A Corporation of Canada

1131A, Leslie Street Suite 209, Toronto, Ontario M3C 2J6, Canada

Tel: +1 416 977 0343 Fax: +1 416 977 0657

FOR-A Europe S.r.I.

Via Volturno 37, 20861 Brugherio MB, Italy

Fax: +39 039 878 140 Tel: +39 039 91 64 811

FOR A UK Limited

Trident Court, 1 Oakcroft Road, Chessington, KT9 1BD, UK

Tel: +44 (0)20 3044 2935 Fax: +44(0)20 3044 2936

FOR-A Italia S.r.I.

Via Volturno 37, 20861 Brugherio MB, Italy

Tel: +39 039 881 086/103 Fax: +39 039 878 140

FOR-A Corporation of Korea

1007, 57-5, Yangsan-ro, Yeongdeungpo-gu, Seoul 150-103, Korea

Tel: +82 (0)2 2637 0761 Fax: +82 (0)2 2637 0760

FOR-A China Limited

708B Huateng Building, No. 302, 3 District, Jinsong, Chaoyang, Beijing 100021, China

Tel: +86 (0)10 8721 6023 Fax: +86 (0)10 8721 6033

FOR-A Middle East-Africa Office

Dubai Media City, Aurora Tower, Office 1407, P.O. Box 502688, Dubai, UAE

Tel: +971 (0)4 551 5830 Fax: +971 (0)4 551 5832

Agiv (India) Private Limited (FOR-A India)

2nd Floor, Valecha Chambers, Link Road, Andheri(W), Mumbai 400053

Tel: +91-22-26733623 Fax: +91-22-26393415