

INSTALLATION GUIDE

HVS-49AES HVS-490 Series Digital Audio I/O Card

1st Edition

FOR-A COMPANY LIMITED

Upon Receipt

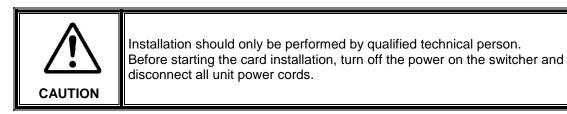
HVS-49AES cards and their accessories are fully inspected and adjusted prior to shipment. Check your received items against the packing lists below. Check to ensure no damage has occurred during shipment. If damage has occurred, or items are missing, inform your supplier immediately.

Packing List

ITEM	QTY	REMARKS
HVS-49AES	1	
Binding screw	4	
Installation guide	1	(This guide)

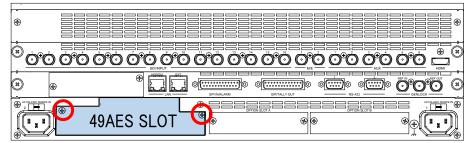
1. Before Starting

The HVS-49AES card supports 4 stereo inputs (8 channels) and 4 stereo outputs (8 channels) by selecting balanced or unbalanced input. It offers ability to demultiplex AES audio from video/clip input and multiplex AES audio into video output. Use an internal sampling rate converter to sync audio input to the system.



2. HVS-49AES Installation

- (1) Turn off the power on the HVS-490 and disconnect power cord(s).
- (2) Remove 2 screws and the blank panel on the 49AES slot.

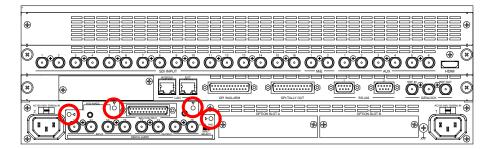


(3) Align the HVS-49AES card with the slot guide rails and carefully slide the card into the slot.

IMPORTANT

Do not force to insert the card to the slot. Keep the card level while sliding it into the chassis.

(4) Verify that the card is properly installed. Insert and tighten the 4 screws to secure the card.



3. Verifying the Installation

- (1) Connect the power cord(s) and power on the switcher.
- (2) Verify AES audio input and output. Refer to the HVS-490 Operation Manual for the details.

Installation is now finished.



FOR-A COMPANY LIMITED

Head Office Overseas Division Japan Branch Offices R&D/Production 3-8-1 Ebisu, Shibuya-ku, Tokyo 150-0013, Japan Tel: +81(0)3-3446-3936 Fax: +81(0)3-3445-5116 Osaka/Okinawa/Fukuoka/Hiroshima/Nagoya/Sendai/Sapporo Sakura Center/Sapporo Center

FOR-A Corporation of America Corporate Office/Service Center

11155 Knott Ave., Suite G, H & I, Cypress, CA 90630, U.S.A. Tel: +1 714-894-3311 Fax: +1 714-894-5399

FOR-A Corporation of America Northeast Office

1360 Clifton Ave., Clifton, NJ 07012, U.S.A. Tel: +1 973-220-8471 Fax: +1 714-894-5399

FOR-A Corporation of America Southeast Office Tel: +1-305-773-7608

FOR-A Corporation of America Support Center

2400 N.E. Waldo Road, Gainesville, FL 32609, U.S.A. Tel: +1 352-371-1505 Fax: +1 714-894-5399

FOR-A Latin America and the Caribbean Miami Office Tel: +1 657-600-5759

FOR-A Latin America and the Caribbean Sao Paulo Office Tel: +55 (0)11-99913-3751

FOR-A Europe S.r.I.

Via Volturno, 37, 20861 Brugherio MB, Italy Tel: +39 039-916-4811 Fax: +39 039-878-140

FOR A UK Limited

Trident Court, 1 Oakcroft Road Chessington, KT9 1BD, U.K. Tel: +44 (0)20-3044-2935 Fax: +44 (0)20-3044-2936

FOR-A Italia S.r.l.

Via Volturno, 37, 20861 Brugherio MB, Italy Tel: +39 039-881-086/103 Fax: +39 039-878-140

FOR-A Corporation of Korea

1007, 57-5, Yangsan-ro, Yeongdeungpo-gu, Seoul 07271, Korea Tel: +82 (0)2-2637-0761 Fax: +82 (0)2-2637-0760

FOR-A China Limited

1618 Huateng Building, No. 302, 3 District, Jinsong, Chaoyang, Beijing 100021, China Tel: +86 (0)10-8721-6023 Fax: +86 (0)10-8721-6033

FOR-A Middle East Africa Office

Aurora Tower, Office 1407, Dubai Media City, P.O. Box 502688, Dubai, UAE Tel: +971 (0)4 551 5830 Fax: +971 (0)4 551 5832

FOR-A India Private Limited. Mumbai Office

2nd Floor, Valecha Chambers, Link Road, Andheri (W), Mumbai 400053, India Tel : +91-(0)22-2673-3623 Fax : +91-(0)22-2639-3415

FOR-A India Private Limited. Delhi Office

8th floor, World Trade Tower, Sector-16, Noida, Uttar Pradesh 201301, India Tel: +91-(0)12-0423-8674

FOR-A South East Asia Office

Studio 09, Rm. A1, 3/F., Phase 1, Hang Fung Ind. Bldg., 2G Hok Yuen St., Hung Hom, Hong Kong Tel : +852 2110-1352

http://www.for-a.com/